



5B 1300 & 5400 | Ward off wind and water erosion

Enhance productivity and multiply your coverage area more efficiently than traditional mulching methods with the Harper Turf Straw Blower. Cut application time in half and blanket those hard to reach spaces with the discharge hose, extending your range up to 50 ft. Powerful enough to shred up to two bales per minute, you'll quickly and easily cover commercial sites, highway construction jobs and residential gardens. Work that's cleaner and faster – that's the Harper Turf promise.



Engine driven or PTO powered, pick the fit for the work you do.




Expect even coverage and smooth power with the automatic bale feed.

🖪 🖸 🛅 #cleanerfasterharper

	SB1300 STRAW BLOWER	SB5400
Power Source:	Honda™ GX390	PT0 540
Power Discharge:	45-50' discharge with 6" x 30' hose	50-55' dischar
Dimensions:	31"W x 55"L x 51"H	31"W x 60"L x
Weight:	490 lbs. (222 kg)	525 lbs. (238 k
Bales/Minute:	1-1.5 bales	1-2 bales
Rotor:	10" dia./32 knives	10" dia./32 kni
Impeller:	16.5" dia./.25" steel	16.5" dia./.25"

SB5400 STRAW BLOWER
PT0 540
50-55' discharge with 6" x 30' hose
31"W x 60"L x 51"H
525 lbs. (238 kg)
1-2 bales
10" dia./32 knives
16.5" dia./.25" steel





harperturfequipment.com | (800) 835-1042

DEBRIS BLOWER MODELS

DB 2700 & 3600


If you need to clear the way, demand power from Harper Turf Equipment's Debris Blower. With fan sizes applicable for professional or private use, its compact and bi-directional design makes quick work of any debris problem. Built for versatility, the turf-friendly roller minimizes damage on sensitive landsacpe areas, and the caster wheels help clear leaves and heavy grass clippings from hard surfaces. Clean, quiet and efficient - that's Harper Turf.




Bi-directional discharge control boosts productivity.



HARPER





Air Flow:	
Operator Noise:	
Blower Housing:	
Fan:	
Drive:	
PTO Shaft:	
Belt Drive:	
Mounting:	
Caster Wheels:	
Anti-scalp:	
Power Requirement:	
Weight:	
Dimensions:	
Air-flow Control:	

DB2700 | DEBRIS BLOWER

4000 CFM approx. 220 MPH

81dB

31" split design for easy fan access

27" diameter

540 RPM PTO belt drive

12R Series

4/3V Powerband

Tractor 3 point, cat. 1

Heavy-duty 10" adjustable

Tough 3" diameter rollers

20-30 PTO horsepower minimum

425 lbs. (193 kg)

43"L x 48"W x 36"H

Bi-directional discharge (left or right) controlled from operator's seat

DB3600 | DEBRIS BLOWER

7100 CFM approx. 225 MPH

94dB

40" split design for easy fan access

36" diameter

540 RPM PTO belt drive

35R Series

4-5VX Belts with automatic tensioner

Tractor 3 point, cat. 1

Heavy-duty 10" adjustable

Tough 3" diameter rollers

30 PTO horsepower minimum

825 lbs. (374 kg)

48"L x 64"W x 45"H

Bi-directional discharge (left or right) controlled from operator's seat